

ACM38U-Y3 Reader Module



Technical Specifications V1.03




Table of Contents

1.0.	Introduction	3
1.1.	Smart Card Reader	3
1.2.	Ease of Integration	3
2.0.	Features	4
3.0.	Supported Card Types	5
	MCU Cards	5
3.2.	Memory-based Smart Cards	5
4.0.	Typical Applications	6
5.0.	Connectors	7
6.0.	Technical Specifications	8



1.0. Introduction

ACM38U-Y3 provides a solution for secured access control by employing the globally recognized ACR38 core. It comes in module form to enable easy implementation of smart card-based solutions in embedded systems. ACM38U-Y3 uses the latest microchip technology, bringing you high security for your confidential files in a convenient and easy way.



1.1. Smart Card Reader

ACM38U-Y3 supports ISO 7816 Class A, B and C (5 V, 3 V, and 1.8 V) smart cards. Additionally, it works with various memory cards and microprocessor cards with T=0 and T=1 protocol. ACM38U-Y3 features a support for USB Full Speed interface and smart card read/write speed of 344 Kbps. This highly durable device can last for at least 200,000 card insertion cycles.

1.2. Ease of Integration

ACM38U-Y3 can be easily integrated into any embedded system environment with its support for USB, smart card, and LED signal extension.

ACM38U-Y3 is also easy to install and use with various environments. Being PC/SC and CCID—compliant, its drivers are compatible with operating systems such as Windows®, Linux®, and Mac OS®. In addition, ACM38U-Y3 can also be integrated with systems running the Android™ platform with versions 3.1 and later.

With its various features, ACM38U-Y3 is a powerful component that is ideal for Security, e-Banking and e-Payment, and e-Government applications.



2.0. Features

- USB Full Speed Interface (via detachable cable)
- Plug and Play—CCID support brings utmost mobility
- Supports extendable signals via connectors:
 - External contact card
 - o Card detection selection
 - o USB cable
 - o USB pinout
 - o Card connectivity signal
 - o USB power signal
- Smart Card Reader:
 - Supports ISO 7816 Class A, B and C (5 V, 3 V, 1.8 V) cards
 - Supports microprocessor cards with T=0 or T=1 protocols
 - Supports memory cards
 - Supports PPS (Protocol and Parameters Selection)
 - Features Short Circuit Protection
- Application Programming Interface:
 - Supports PC/SC
 - Supports CT-API (through wrapper on top of PC/SC)
- Supports Android[™] 3.1 and later¹
- Compliant with the following standards:
 - o EN60950/IEC 60950
 - o ISO 7816
 - USB Full Speed
 - EMV™ Level 1 (Contact)
 - o PC/SC
 - CCID
 - o CE
 - o FCC
 - o RoHS 2
 - o REACH
 - o VCCI (Japan)
 - Microsoft® WHQL

¹ Uses an ACS-defined Android Library



3.0. Supported Card Types

3.1. MCU Cards

ACM38U-Y3 operates with any MCU card following either the T=0 or T=1 protocol.

3.2. Memory-based Smart Cards

ACM38U-Y3 works with several memory-based smart cards such as:

- Cards following the I2C bus protocol (free memory cards) with maximum 128-byte page with capability, including:
 - Atmel®: AT24C01/02/04/08/16/32/64/128/256/512/1024
 - o SGS-Thomson: ST14C02C, ST14C04C
 - o Gemplus: GFM1K, GFM2K, GFM4K, GFM8K
- Cards with secure memory IC with password and authentication, including:
 - o Atmel®: AT88SC153 and AT88SC1608
- Cards with intelligent 1 KB EEPROM with write-protect function, including:
 - o Infineon®: SLE4418, SLE4428, SLE5518 and SLE5528
- Cards with intelligent 256-byte EEPROM with write-protect function, including:
 - o Infineon®: SLE4432, SLE4442, SLE5532 and SLE5542
- Cards with '104' type EEPROM non-reloadable token counter cards, including:
 - Infineon®: SLE4406, SLE4436, SLE5536 and SLE6636
- Cards with intelligent 416-bit EEPROM with internal PIN check, including:
 - o Infineon®: SLE4404
- Cards with Security Logic with Application Zone(s), including:
 - o Atmel®: AT88SC101, AT88SC102 and AT88SC1003



4.0. Typical Applications

- e-Government
- e-Banking and e-Payment
- e-Healthcare
- Network Security
- Access Control
- Loyalty Program
- Public Key Infrastructure



5.0. Connectors

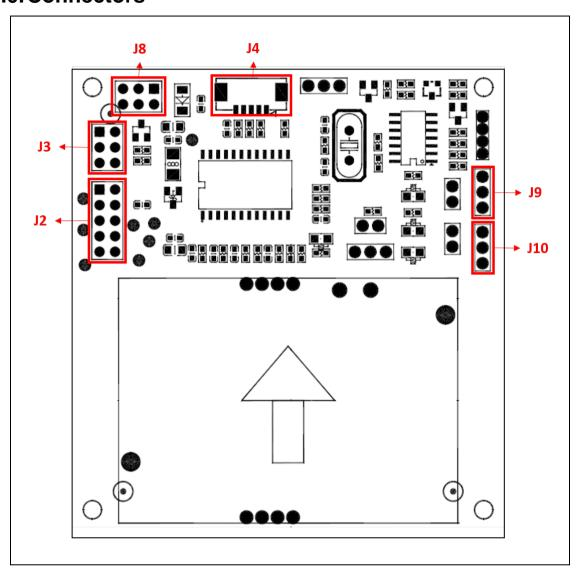


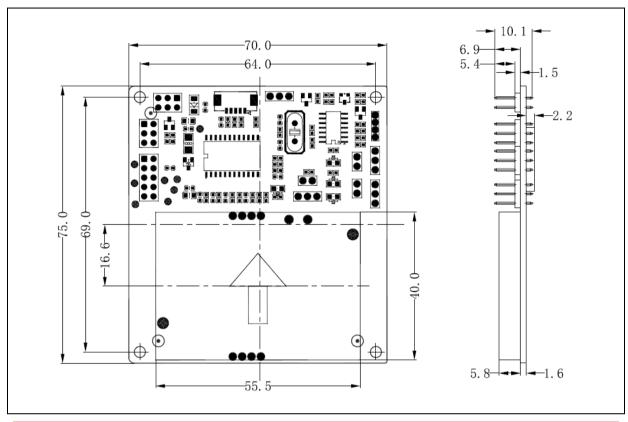
Figure 1: ACM38U-Y3 Connector Diagram

ACM38U-Y3 has various connectors that enable signal extension. Below is the classification of the connectors:

- J2: External contact card
- J3: Normal-Short/Normal-Open card detection selection
- J4: USB cable
- J8: USB pinout
- J9: Card connectivity signal
- J10: USB power signal



6.0. Technical Specifications



Physi	cal	LC:	าล	ra	ct	Ю	TIS.	41	ICS.

Jumper Setting

J2 External contact card

J3Normal-Short/Normal-Open card detection selection

J9 Card connectivity signal

J10 USB power signal

Contact Smart Card Interface

Number of Slot 1 Full-sized Card Slot

Standard ISO 7816 Parts 1-3, Class A, B, C (5 V, 3 V, 1.8 V)

Protocol......T=0; T=1; Memory Card Support

Supply Current Max. 50 mA

Smart Card Read/Write Speed...... 9.6 Kbps – 344 Kbps

Short Circuit Protection (+5) V/GND on all pins

Built-in Peripheral

Application Programming Interface

PC-linked Mode......PC/SC

Operating Conditions

Temperature...... 0 °C – 50 °C

Humidity Max. 90% (non-condensing)

MTBF 500,000 hrs



Certifications/Compliance

EN60950/IEC 60950, ISO 7816, USB Full Speed, EMV™ Level 1 (Contact), PC/SC, CCID, CE, FCC, RoHS 2, **REACH**

VCCI (Japan), Microsoft® WHQL

Device Driver Operating System Support

Windows® Embedded Compact 7, Windows® XP, Windows Vista®, Windows® 7, Windows® 8, Windows® 8.1, Windows® 10

Windows® Server 2003, Windows® Server 2008, Windows® Server 2008 R2, Windows® Server 2012, Windows® Server 2012 R2

Linux®, Mac OS®, Android™ 3.1 and later































Infineon is a registered trademark of Enviro LEC in the United States and other countries.

Infineon is a registered trademark of Infineon Technologies AG.

Linux® is the registered trademark of Linux Torvalds in the U.S. and other countries.

Mac OS is a trademark of Apple Inc., registered in the U.S. and other countries.

Microsoft, Windows and Windows Vista are registered trademarks of Microsoft Corporation in the United States and/or other countries.